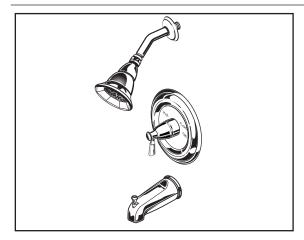


LIVINGSTON™

ANTI-SCALD PRESSURE BALANCE TUB & SHOWER SET



GENERAL DESCRIPTION:

Cast brass valve body. Washerless 47mm ceramic disc valve cartridge with volume control. Hot limit safety stop. Pressure balancing cartridge maintains constant output temperature in response to changes in relative hot and cold supply pressures. 1/2" female I.P.S. inlets/outlets. Easy clean showerhead has 2.5gpm/9.5L/min. flow restrictor. Metal lever handle. Rough-in plaster guard designed for use as thin-wall mounting adaptor. Slip-on diverter tub spout.

PRODUCT FEATURES:

Solid Brass Construction: Durable, ideal material for prolonged contact with water.

Ceramic Disc Valve Cartridge: Assures a lifetime of smooth handle operation and drip-free performance.

Pressure Balancing Valve: Maintains output temperature in response to changes in relative hot and cold supply pressure. Diaphragm system engineered to eliminate cross flow and spool "thumping". Avoids failure due to mineral deposits - ideal for use with hard water.

Adjustable Hot Limit Safety Stop: Limits the amount of hot water allowed to mix with cold. Reduces the risk of accidental scalding.

Integral Plaster Guard and Mounting Plate: Plaster guard designed to protect valve during installation and to serve as a mounting plate for thin wall installations.

Choice of Finishes: Available in Polished Chrome or Satin Nickel (PVD).

Lifetime Finishes: Won't peel, tarnish or scratch.

Lifetime Warranty on Function and Finish.

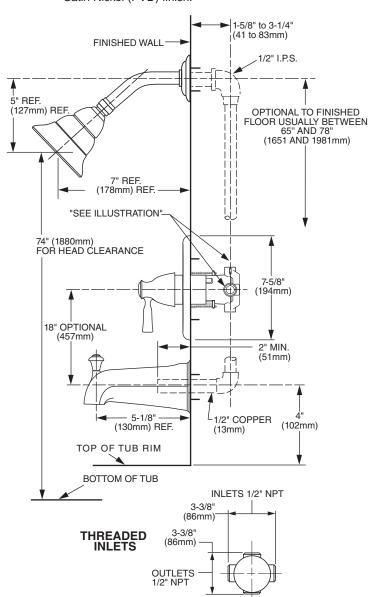
MODEL NUMBER:

9041.502.002 Pressure Balance Tub and Shower Set

Easy Clean showerhead. Slip-on diverter tub spout. Polished Chrome finish.

9041.502.295 Pressure Balance Tub and Shower Set

Easy Clean showerhead. Slip-on diverter tub spout. Satin Nickel (PVD) finish.



SUGGESTED SPECIFICATION:

Bath/shower fitting shall be cast brass construction. Easy clean showerhead and slip-on diverter tub spout. Fitting shall be equipped with pressure balancing cartridge engineered to eliminate cross flow and avoid failure due to mineral deposits. Fitting shall be equipped with a pressure balancing mechanism and hot limit safety stop. Fitting shall be Elier Model # 9041.502.

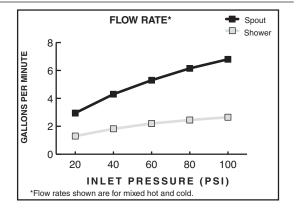


LIVINGSTON™ ANTI-SCALD PRESSURE BALANCE TUB & SHOWER SET

CODES AND STANDARDS

These products meet or exceed the following codes and standards:

ANSI A117.1 ASME A112.18.1 CSA B 125 ASSE 1016



		Finish Options	
Product		Polished Chrome	PVD Satin Nickel
Number	Description	002	295
9041.502	Pressure Balance Bath/Shower. Female I.P.S. inlets/outlets. Easy clean showerhead. Slip-on diverter tub spout.		

Meets the American Disabilities Act Guidelines and ANSI A117.1 Requirements for the physically challenged.